lincat

LINCAT FILTERFLOW COUNTER-TOP AUTOMATIC FILL TWIN-TAP WATER BOILER - W 250 MM - 6.0 KW

MODEL: EB6TFX



Picture the scene. A coach load of holiday makers have just pulled up outside your cafe and they all want hot drinks. Well, with the FilterFlow Automatic Fill Electric Twin-Tap Water Boiler, this scenario is no longer a problem. Twin taps means twice the amount of hot water on tap, 24/7. Teapots can be filled twice as quick. Compact for limited spaces, the boiler comes with a built-in water filtration system which improves the water quality. The eco setting saves energy, and changing the highvolume cartridges is as easy as changing a lightbulb.

PRODUCT OPTIONS AND ACCESSORIES

- DP10 DESCALER POWDER
- BR56 EB6FX WALL BRACKET
- FC04 EBFX WATER FILTER FROM 2015
- EBHF01 Lincat EB Hands Free Tap Adaptor

PRODUCT FEATURES

- Twin tap version, ideal for the busiest periods
- Narrow 250mm footprint saves valuable counter space without compromising capacity or performance
- Built-in water filtration system improves water quality and reduces scale build-up. High volume, easy change FilterFlow cartridge
- Easily operated from a large, colour touchscreen display. Menu navigation is quick and easy with the temperature and timer simple to adjust
- Eco setting reduces the volume of boiling water by 50% for quieter periods
- 7-day timer allows the boiler to be programmed to switch off overnight or at weekends to conserve energy
- Enhanced diagnostics identify possible causes. The on screen diagnostic information will enable the engineer to identify the parts needed and repair your water boiler at first visit





AIA FILE NUMBER



LINCAT FILTERFLOW COUNTER-TOP AUTOMATIC FILL TWIN-TAP WATER BOILER - W 250 MM - 6.0 KW

MODEL: EB6TFX

WEIGHTS & DIMENSIONS

Width	250 mil
Depth	525 mil
Height	685 mil
Weight	16.2 kg

SHIPPING DETAILS	
Ship Width	78.5 cm
Ship Depth	36.6 cm
Ship Height	53 cm
Ship Weight	17.82 kg
Number of Shipment Parcels	1
Shipping Origin Zip Code	LN6 3QZ, UNITED KINGDOM
Quick Ship Product	No
Returnable Item	No

PRODUCT CERTIFICATIONS



ENERGY SPECS

Primary Energy Source Type	Electricity
Electrical Amps	26
Electrical Voltage	230 volts
Electrical Watts	6000
Electrical Phase	Single
Kilowatts	6 kW

ADDITIONAL SPECIFICATIONS

Capacity Volume	22
Control Type	Electronic
Dispense Actuation Method	Lever
Drip Pan	Yes
Hourly Hot Water Output	60 l
Hourly Number of Hot Cups	300

Number of Electrical Conductor Wires	1
Electrical Connection Type	Direct Hardwired
Electrical Plug Type	Hardwired
Number of Electrical Plugs	Not Applicable
Dedicated Circuit Required	No
Energy Saving	Yes

Internal Filter	Yes
Rapid Draw Off Hot	18
Rapid Draw Off Hot Cups	90 C
Temperature Maximum	98 °C
Temperature Minimum	70 °C

BIDDING SPECIFICATIONS

Bidding Specifications Not Available.

Lincat reserves the right to modify specifications or discontinue models without incurring obligation. Dimensions nominal.

Document Auto-Generated January 23, 2024



Whisby Road, Lincoln, LN6 3QZ, UK

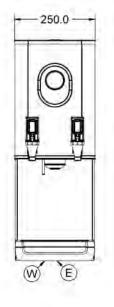


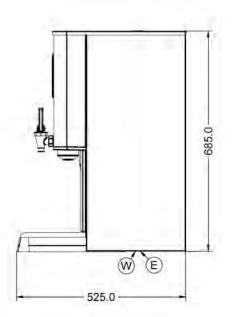
LINCAT FILTERFLOW COUNTER-TOP AUTOMATIC FILL TWIN-TAP WATER BOILER - W 250 MM - 6.0 KW

MODEL: EB6TFX

TECHNICAL DRAWING

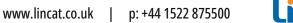






Lincat reserves the right to modify specifications or discontinue models without incurring obligation. Dimensions nominal.

Document Auto-Generated January 23, 2024





Whisby Road, Lincoln, LN6 3QZ, UK